

SH6118 Maximum Impact Horn-Loaded Subwoofer



Key Features:


- ▶ 1 x 18" 2242H SVG[™] Driver.
- Designed to be used singly or in multiples (2 minimum, 4 optimum) with proximity placement or with proper boundary surface loading.
- Maximum low frequency output & sensitivity.
- Excellent "punch" with true sub-bass extension.

Applications:

- Performing arts facilities
- Theatrical sound design
- Auditoriums
- Houses of worship
- Live clubs
- Dance-clubs/discotheques
- Sport facilities
- Themed entertainment venues

ASH6118 is a high power hornloaded subwoofer system comprised of one 460 mm (18 in) SVG Super Vented Gap low frequency driver. The slowexpansion internal folded horn provides maximum sensitivity, output level and subwoofer impact.

ASH6118 is part of JBL's AE Application Engineered Series, a versatile family of loudspeakers for a wide variety of applications.



Specifications:

System:	
Frequency Range (-10 dB):	1 cabinet: 25 Hz – 250 Hz 2 cabinets: 24 Hz – 250 Hz 4 cabinets: 22 Hz – 250 Hz
Frequency Response (±3 dB):	1 cabinet: 30 Hz – 200 Hz 2 cabinets: 28 Hz – 200 Hz 4 cabinets: 26 Hz – 200 Hz
Transducer Power Rating (AES) ¹ :	1 cabinet: 1200 W (4800 W peak), 2 hrs, 800 W (3200 W peak), 100 hrs 2 cabinets: 2400 W (9600 W peak), 2 hrs, 1600 W (6400 W peak), 100 hrs 4 cabinets: 4800 W (19200 W peak), 2 hrs, 3200 W (12800 W peak), 100 hrs
Long-Term System Power Rating ² :	1 cabinet: 800 W (3200 W peak), 100 hrs 2 cabinets: 1600 W (6400 W peak), 100 hrs 4 cabinets: 3200 W (12800 W peak), 100 hrs
Maximum SPL ³ :	30 Hz – 140 Hz: 1 cabinet: 133 dB-SPL cont avg (139 dB peak) 2 cabinets: 138 dB-SPL cont avg (144 dB peak) 4 cabinets: 144 dB-SPL cont avg (150 dB peak)
System Sensitivity (dB-SPL, 1W @ 1m) ¹ :	30 Hz – 150 Hz: 1 cabinet: 102 dB 2 cabinets: 104 dB 4 cabinets: 107 dB
Nominal Impedance:	8 ohms per cabinet
Transducers:	
Low Frequency Driver:	Per cabinet: 1 x JBL 2242H 460 mm (18 in) SVG™ driver with 100 mm (4 in) voice coil
Physical:	
Enclosure:	Rectangular cabinet, 18 mm $(3/4 \text{ in})$ exterior grade 13-ply birch plywood
Suspension Attachment:	None
Finish:	Black DuraFlex [™] finish. White available upon request.
Input Connector:	NL4 Neutrik Speakon* and CE-compliant covered barrier strip terminals. Barrier terminals accept up to 5.2 sq mm (10 AWG) wire or max width 9 mm (.375 in) spade lugs. Speakon in paral lel with barrier strip for loop-through.
Environmental Specifications:	Mil-Std 810; IP-x3 per IEC529.
Dimensions (H x W x D in	564 x 1530 x 1288 mm
horizontal cabinet orientation):	(22.3 x 56.4 x 50.7 in)

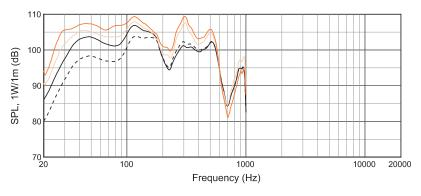
plus long-term 100 hr rating are specified for low-frequency transducers.

^AES standard, one decade pink noise with 6 dB crest factor, in cabinet, long-term 100 hr rating. ³Calculated based on power rating and sensitivity, exclusive of power compression. ⁴Half-space (2 π) loading, averaged in specified frequency band.

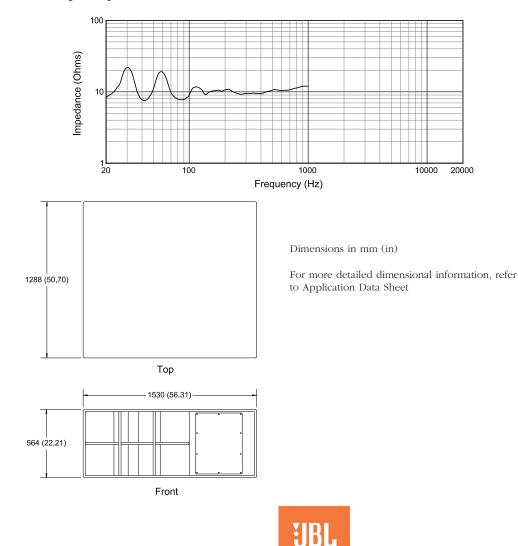
JBL continually engages in research related to product improvement. Changes introduced into existing products without notice are an expression of that philosophy.

ASH6118 Maximum Impact Horn-Loaded Subwoofer

Frequency response measured on-axis at a distance referenced to 1m @ 1W total (2.83Vrms for 1 cabinet, 2.00V for 2 cabinets, 1.41V for 4 cabinets). Shown as 4 box half-space (2π , dark orange line), 2 box half space (2π , light orange line), 1 box half-space (2π , solid black line) and 1 box full-space (4π , dotted black line) environment.



Electrical Input Impedance



JBL Professional 8500 Balboa Boulevard, P.O. Box 2200 Northridge, California 91329 U.S.A.

A Harman International Company © Copyright 2002 JBL Professional