

AM5212/66

2-Way Loudspeaker System with 1 x 12" LF

Professional Series

Key Features:

- ▶ 60° x 60° Coverage
- ➤ 262H-1 Differential Drive® Low-Frequency Driver
- ▶ 2408H-1 High-Frequency Compression Driver
- ► Large PTTM Progressive Transition waveguide for excellent pattern control and low distortion
- Rotatable waveguide for vertical or horizontal orientation
- ▶ Bi-Amp/Passive Switchable
- Available in Black, White and WRC/WRX weather resistant finishes

Applications:

- ▶ Performing Arts Facilities
- ► Theatrical Sound Design
- ▶ Auditoriums
- ▶ Worship Facilities
- Live Clubs
- ▶ Dance Clubs
- Sports Facilities
- ▶ Themed Entertainment Venues

The AM5212/66 is a medium power, lightweight, 2-way, full-range loudspeaker system comprised of the JBL Differential Drive dual voice coil and dual magnetic gap 262H-1 300 mm (12 in) low frequency driver and 2408H-1 high-frequency 38 mm (1.5 in) exit, 38 mm (1.5 in) voice-coil compression driver. The large format Progressive Transition waveguide provides excellent 60° x 60° coverage. The waveguide is rotatable so the loudspeaker system can be used in either the vertical or horizontal orientation. High-slope passive networks minimize band overlap. Well-controlled off-axis response enhances arrayability.

The enclosure is constructed of multi-ply birch coated in JBL's rugged DuraFlexTM finish and is heavily braced to maximize low-frequency performance. The trapezoid enclosure is fitted with fifteen M10 threaded attachment points and utilizes a 14-gauge steel grille internally lined with acoustically transparent foam to provide additional driver protection and give a very professional appearance.

The AM5212/66 is part of JBL's AE Series, a versatile family of loudspeakers intended for a wide variety of applications.



Specifications:

37 Hz – 20 kHz
43 Hz – 20 kHz
60° x 60°, rotatable waveguide
13.4
11.3 dB
Bi-amp/Passive switchable
2 kHz
LF: 400 W (1600 W peak), 2 hrs 300 W (1200 W peak), 100 hrs HF: 40 W (160 W peak), 2 hrs
Passive mode: 300 W (1200 W peak), 100 hrs
Bi-amp mode: LF: 122 dB-SPL cont avg (128 dB peak) HF: 130 dB-SPL cont avg (136 dB peak) Passive mode: 121 dB-SPL cont avg (127 dB peak)
Passive mode: 96 dB SPL
1 x JBL 262H-1 300 mm (12 in) driver with 50.8 mm (2 in) dual voice coil
8 ohms
97 dB SPL
JBL 2408H-1, 38 mm (1.5 in) exit compression driver, 38 mm (1.5 in) voice coil
8 ohms
114 dB SPL
PT-H66HF-1
Trapezoidal with 15 degree side angles, 16 mm (5/8 in) exterior grade 11-ply birch plywood
15 points (4 top, 4 bottom, 2 each side, 3 rear), M10 threaded hardware
Black DuraFlex TM finish. White available upon request.
Powder coated 14 gauge perforated steel, with acoustically transparent black foam backing.
NL4 Neutrik Speakon* and CE-compliant covered barrier strip terminals. Barrier terminals accept up to 5.2 sq mm (10 AWG) wire or max width 9 mm (375 in) spade lugs. Speakon in parallel with barrier strip for loop-through.
Mil-Std 810; IP-x3 per IEC529.
711 x 369 x 458 mm
(28.0 x 14.5 x 18.0 in)
20.2 kg (45 lb)
M10 x 35 mm forged shoulder eyebolts with washers

 1 Bi-amp mode, with recommended active tuning, 2π half-space

²AES standard, one decade pink noise with 6 dB crest factor within device's operational band, free air. Standard AES 2 hr rating plus long-term 100 hr rating are specified for low-frequency transducers.

long-term 100 hr rating are specified for low-frequency transducers. *IEC standard, bandwidth pink noise with 6 dB crest factor, 100 hours.

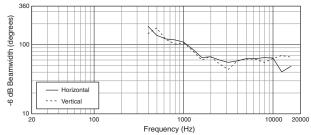
*Calculated based on power rating and sensitivity, exclusive of power compression.

⁵Anechoic sensitivity in free field, no additional sensitivity gain from boundary loading.

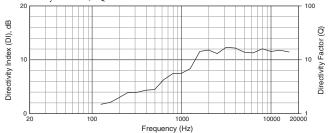
JBL continually engages in research related to product improvement. Changes introduced into existing products without notice are an expression of that philosophy.

► AM5212/66 2-Way Loudspeaker System with 1 x 12" LF

Beamwidth



Directivity Index, Q



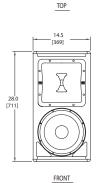
Dimensions

Dimensions in mm (in)

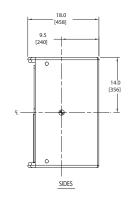
For more detailed dimensional information, refer to Application Data Sheet.

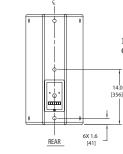


9.5 [242]

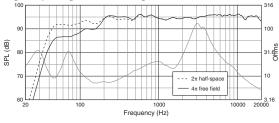


BOTTOM






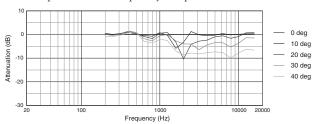
Frequency Response and Impedance



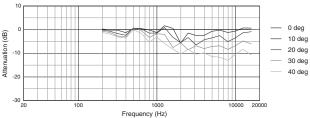
Horizontal Off-Axis Frequency Response



Vertical Up Off-Axis Frequency Response

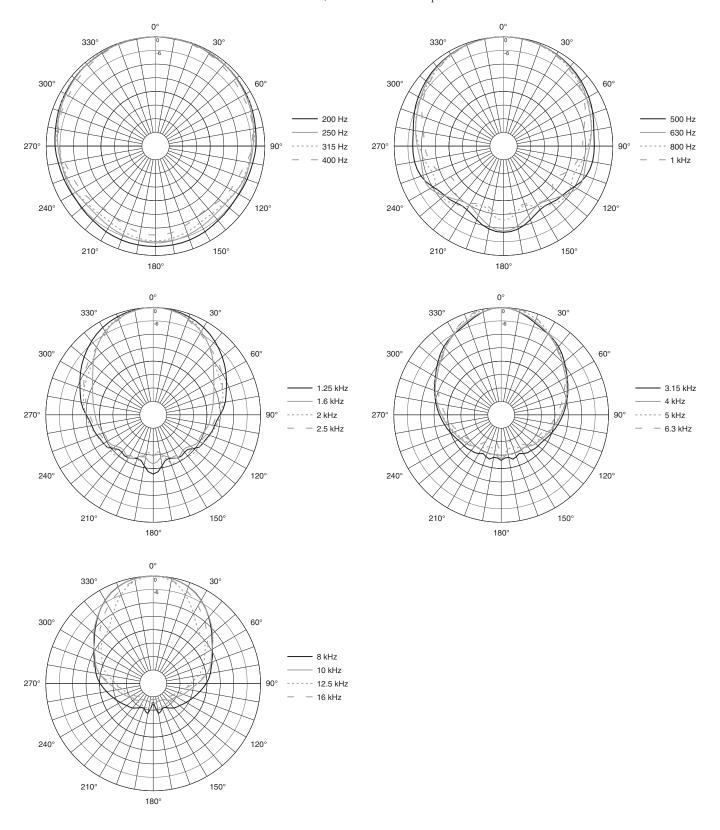


Vertical Down Off-Axis Frequency Response

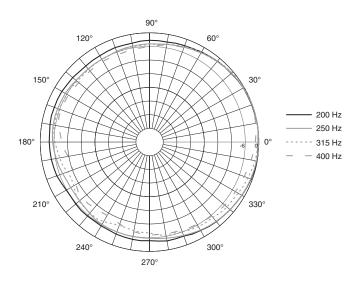


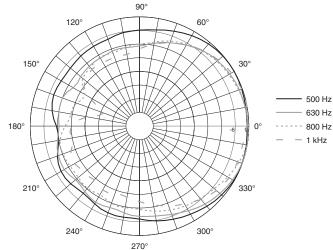
Measurements obtained in full passive crossover mode with no signal processing. Graphs are from unaltered measured data.

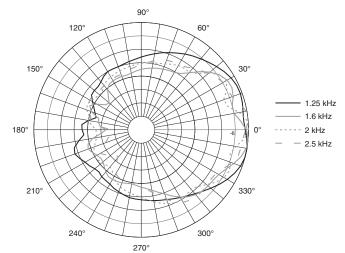
Horizontal 1/3 Octave Polar Response

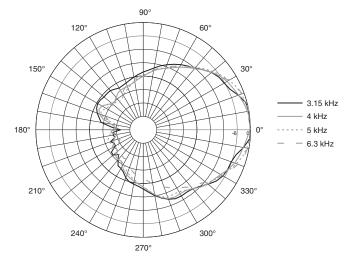


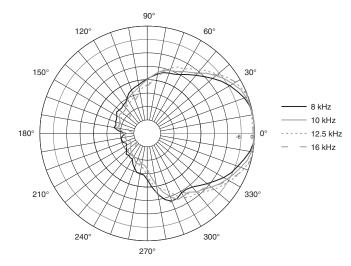
Vertical 1/3 Octave Polar Response













JBL Professional 8500 Balboa Boulevard, P.O. Box 2200 Northridge, California 91329 U.S.A.