

# AM5215/64

# 2-Way Loudspeaker System with 1 x 15" LF

**Professional Series** 

# **Key Features:**

- ▶ 60° x 40° Coverage
- ▶ 265H-1 Differential Drive® Low-Frequency Driver
- ▶ 2408H-1 High-Frequency Compression Driver
- Large PT<sup>TM</sup> Progressive Transition waveguide for excellent pattern control and low distortion
- Rotatable waveguide for vertical or horizontal orientation
- ▶ Bi-Amp/Passive Switchable
- Available in Black, White and WRC/WRX weather resistant finishes

# Applications:

- Performing Arts Facilities
- ► Theatrical Sound Design
- Auditoriums
- Worship Facilities
- Live Clubs
- ▶ Dance Clubs
- Sports Facilities
- ▶ Themed Entertainment Venues

The AM5215/64 is a medium power, lightweight, 2-way, full-range loudspeaker system comprised of the JBL Differential Drive dual voice coil and dual magnetic gap 265H-1 380 mm (15 in) low frequency driver and 2408H-1 high-frequency 38 mm (1.5 in) exit, 38 mm (1.5 in) voice-coil compression driver. The large format Progressive Transition waveguide provides excellent 60° x 40° coverage. The waveguide is rotatable so the loudspeaker system can be used in either the vertical or horizontal orientation. High-slope passive networks minimize band overlap. Well-controlled off-axis response enhances arrayability.

The enclosure is constructed of multi-ply birch coated in JBL's rugged DuraFlexTM finish and is heavily braced to maximize low-frequency performance. The trapezoid enclosure is fitted with fifteen M10 threaded attachment points and utilizes a 14-gauge steel grille internally lined with acoustically transparent foam to provide additional driver protection and give a very professional appearance.

The AM5215/64 is part of JBL's AE Series, a versatile family of loudspeakers intended for a wide variety of applications.



# Specifications:

35 Hz – 20 kHz
41 Hz – 18 kHz
60° x 40°, rotatable waveguide
18.1
12.6 dB
Bi-amp/Passive switchable
1.9 kHz
LF: 500 W (2000 W peak), 2 hrs
350 W (1400 W peak), 100 hrs
HF: 40 W (160 W peak), 2 hrs
Passive mode: 350 W (1400 W peak), 100 hrs
Bi-amp mode:
LF: 125 dB-SPL cont avg (131 dB peak)
HF: 131 dB-SPL cont avg (137 dB peak) Passive mode:
124 dB-SPL cont avg (130 dB peak)
Passive mode: 98 dB SPL
1 x JBL 265H-1 380 mm (15 in) driver with 50.8 mm (2 in) dual voice coil
8 ohms
99 dB SPL
JBL 2408H-1, 38 mm (1.5 in) exit compression driver, 38 mm (1.5 in)
voice coil
8 ohms
115 dB SPL
PT-H64HF-1
Trapezoidal with 15 degree side angles, 16 mm (5/8 in) exterior grade 11-ply birch plywood
15 points (4 top, 4 bottom, 2 each side, 3 rear), M10 threaded hardware
Black DuraFlex™ finish. White available upon request.
Powder coated 14 gauge perforated steel, with acoustically transparent black
foam backing.
NL4 Neutrik Speakon® and CE-compliant covered barrier strip terminals.
Barrier terminals accept up to 5.2 sq mm (10 AWG) wire or max width 9 mm (.375 in) spade lugs. Speakon in parallel with barrier strip for loop-through.
Mil-Std 810; IP-x3 per IEC529.
781 x 420 x 503 mm
(30.8 x 16.5 x 19.8 in)
,
25.0 kg (55 lb)

Bi-amp mode, with recommended active tuning, 2π half-space.

AES standard, one decade pink noise with 6 dB crest factor within device's operational band, free air. Standard AES 2 hr rating plus long-term 100 hr rating are specified for low-freequency transducers.

IEC standard, bandwidth pink noise with 6 dB crest factor, 100 hours.

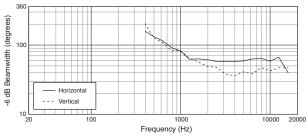
\*Calculated based on power rating and sensitivity, exclusive of power compression.

\*Anechoic sensitivity in free field, no additional sensitivity gain from boundary loading.

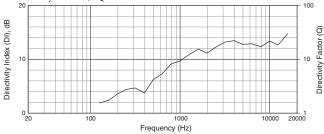
JBL continually engages in research related to product improvement. Changes introduced into existing products without notice are an expression of that philosophy.

# ► AM5215/64 2-Way Loudspeaker System with 1 x 15" LF

# Beamwidth



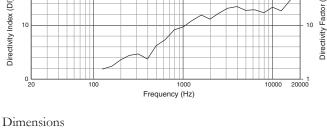
### Directivity Index, Q



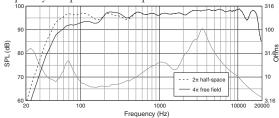
Dimensions in mm (in)

For more detailed dimensional information, refer to Application Data Sheet.

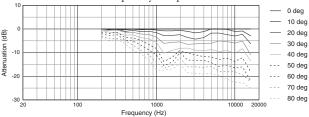
For AE & AE Compact Series WRC and WRX versions please visit the JBL Pro website at http://www.jblpro.com/www/products/installed-sound/ae-series#.V63kVfkrLIV to download Drawings.



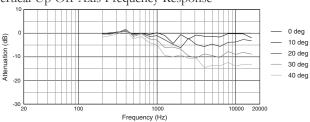
### Frequency Response and Impedance



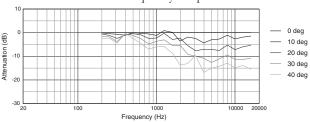
### Horizontal Off-Axis Frequency Response



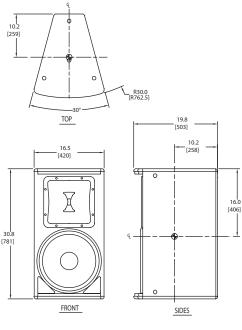
### Vertical Up Off-Axis Frequency Response

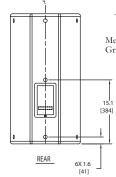


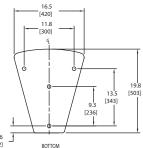
### Vertical Down Off-Axis Frequency Response



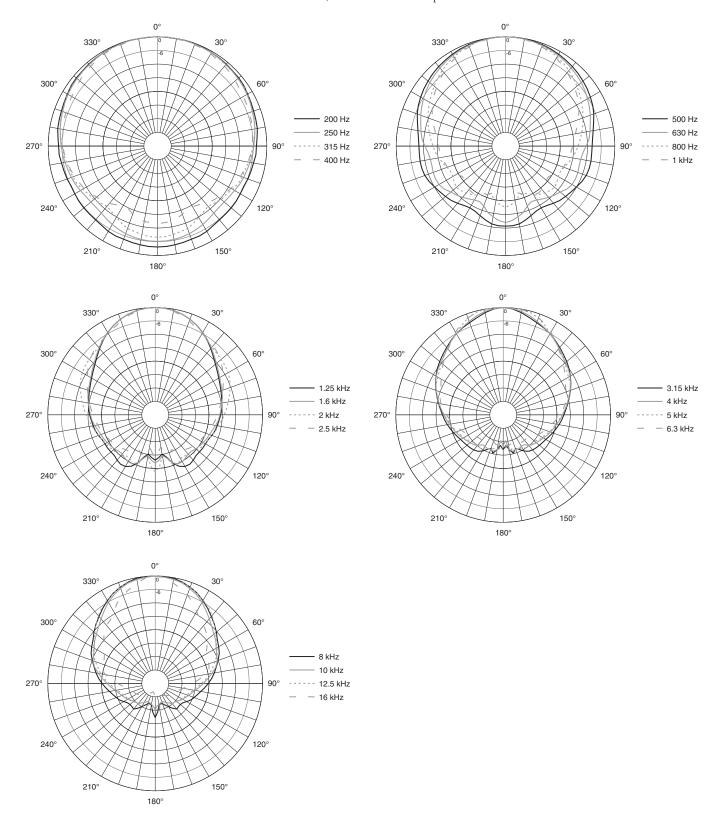
Measurements obtained in full passive crossover mode with no signal processing. Graphs are from unaltered measured data.





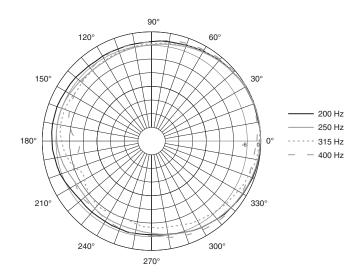


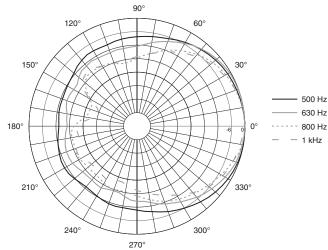
# Horizontal 1/3 Octave Polar Response

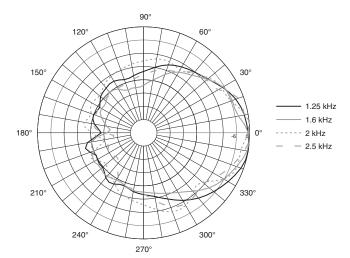


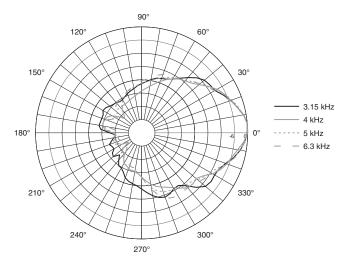
# AM5215/64 2-Way Loudspeaker System with 1 x 15" LF

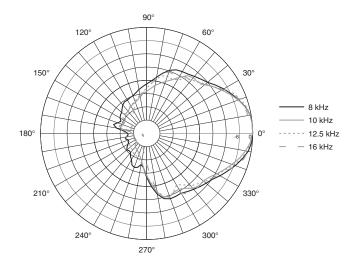
### Vertical 1/3 Octave Polar Response













JBL Professional 8500 Balboa Boulevard, P.O. Box 2200 Northridge, California 91329 U.S.A.