

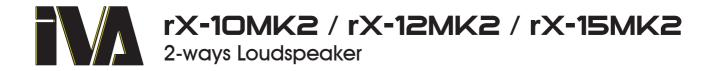
2 - way Loudspeaker Power Punch Performance



SPEAKERS

RX-10MK2 **RX-12MK2 RX-15MK2**

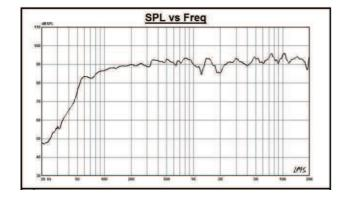
How to top a speaker product which already very good quality at entry level price tag? Based on IVA rX Series, the MK2 version expands the flexibility of rigging the system, improve the power handling and a truly multipurpose cabinet design. All of these new addition of features come even a lower price tags. With high clarity and tight punch, the performance outperform many others entry level speakers in market. Powerful long-excursion LF drivers and high performance compression drivers combined with optimized electronics specially engineered to deliver a highly professional product to entry-level users



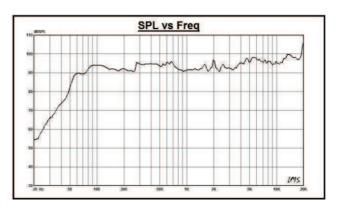
FEATURES

- Powerful and improved drivers to delivers incredible acoustic and higher SPL
- High performance and improved compression driver for powerful high frequencies capable of long throw applications
- Elegant design with highly durable paint finishing
- High quality 15mm MDF wood cabinet
- Improved sturdy grill with backbone design
- Internal foam panel for protection against elements
- Industry Standard Speakon Connectors
- Integral Metal Tripod Stand / Pole Adapter
- Engineered in Malaysia

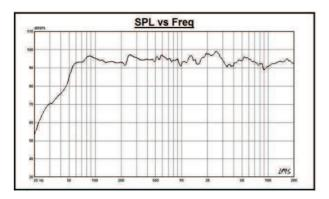
rX-10MK2



rX-12MK2



rX-15MK2



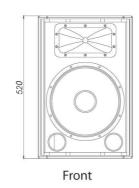


rX-10MK2 / rX-12MK2 / rX-15MK2 2-ways Loudspeaker

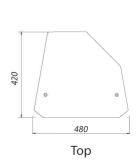
rX-10MK2







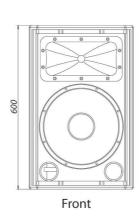




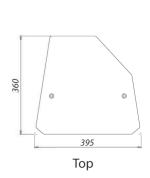
rX-12MK2







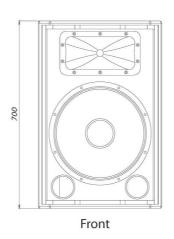




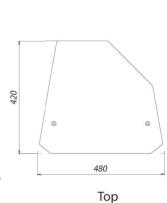
rX-15MK2













rx-10MK2 / rx-12MK2 / rx-15MK2 2-ways Loudspeaker

| Model | rX-10MK2 | rX-12MK2 | rX-15MK2 |
|-------------------------------|----------------------|--------------------|--------------------|
| Description | 10" 2 Way | 12" 2 Way | 15" 2 Way |
| Frequency Response (Hz), -3dB | 90 Hz ~ 17kHz | 63 Hz~ 20 kHz | 60 Hz ~ 20 kHz |
| Sensitivity (1W 1m +/- 3dB) | 98 dB | 96 dB | 97 dB |
| Peak SPL @ 1m | 126 dB | 126 dB | 127.8 dB |
| RMS Power | 160W | 250W | 300W |
| Program Power | 320W | 500W | 600W |
| Peak Power | 640W | 1000W | 1200W |
| Nominal Impedance | 8 Ohm | 8 Ohms | 8 Ohms |
| Crossover Frequency (Hz) | 1750 Hz | 2200 Hz | 2200 Hz |
| Dispersion Angle (H × V) | 90 × 40 degree | 90 × 40 degree | 90 × 40 degree |
| Dimension (W × D × H) | 352.1 × 320 × 520 mm | 395 × 360 × 600 mm | 480 × 420 × 700 mm |
| Weight | 17.2 kg | 15 kg | 23 kg |

[•] The manufacturer reserves the right to make changes or improvements in manufacturing or design which may affect specifications.

Best Compatible System




Compatible for 1 unit or 2 unit of rX-10MK2 each side.



Compatible for 1 unit or 2 unit of rX-12MK2 each side.



Compatible for 1 unit or 2 unit of rX-15MK2 each side.



SUB-118B Compatible for 1 unit or 2 unit of rX-12MK2 / rX-15MK2 each side.